

| Dometic minibars intro | 6 – 13  |
|------------------------|---------|
| HiPro minibars         | 14 – 23 |
| Drawer minibars        | 24 – 25 |
| Classic minibars       | 26 – 27 |
| Ventilation guidelines | 28 – 29 |
| HiPro exchange guide   | 30 - 31 |



## **SAFES**

| Dometic safes intro           | 32 – 35 |
|-------------------------------|---------|
| <b>Dometic Premium Class</b>  | 36 – 39 |
| <b>Dometic Standard Class</b> | 40 – 43 |



## **WINE COOLERS**

| Dometic wine coolers intro | 44 – 45 |
|----------------------------|---------|
| DrawBar                    | 46 – 49 |
| Built-in wine coolers      | 50 - 53 |
| Free-standing wine coolers | 54 – 55 |
| Wine cooler accessories    | 56 - 57 |



## **MOBAR**



## **RESTAURANT & CATERING**

| Restaurant & Catering intro | 68 – 69 |
|-----------------------------|---------|
| Delivery box                | 70 – 71 |

## **DOMETIC ON THE WEB**

Here's where you can find the complete Dometic range, with detailed information about all products. Plus, interesting facts about our company and download links for all our catalogues.

## DOMETIC.COM/PROFESSIONAL







## GIVE YOUR GUESTS AN UNFORGETTABLE STAY

You will find more Dometic minibars and safes than any other make in first-class hotels across the world. Why? Know-how accumulated more than over 50 years, a track record of innovation as well as leading design solutions are the three main reasons.

The top of the line Dometic HiPro Evolution and Alpha range minibars are developed with your business experience in mind. A sustainable minibar is a smart minibar. The HiPro Evolution range is just that. Boasting precise temperature control, world-class efficiency and the best minibar cooling capacity, the premium Dometic HiPro range ensures chromate-free absorption technology checks in for a clean, sustainable future in your hotel.

Our modern and energy-efficient range of noiseless drawer minibars (Dometic DM 20 drawer minibar).





## **Dometic HiPro minibars**

## The next generation of minibars

The state-of-the-art design of Dometic HiPro will help you create a premium in-room feeling. With sleek design, elegant illumination and crystal clear doors, invite your guests to treat themselves to something special.

## Sustainability checking in

Sustainability means doing more with less. It's a philosophy we put into action with outstanding energy efficiency and the first chromate free minibar range on the market. A sustainable minibar is a smart minibar. The all new HiPro range delivers more powerful cooling with up to 40% less energy consumption, making a visible difference in OPEX for hotel owners.

## Read more on this on p. 12



## **Dometic drawer minibars**

Unique design, outstanding construction

Our drawer minibars are a class of their own in terms of design, size and functionality. Noiseless cooling, convenient slide-out access.

Read more on this on p. 24

# DRIVING SUSTAINABILITY IN OUR INDUSTRY

After recently having been granted the "Most Efficient 2024" EnergyStar certification in the USA, Dometic also scored the "Leader Level" for its minibar products in the MindClick Sustainability Assessment Program (MSAP) of the hospitality sector. These accomplishments stand as a testament to the dedication and hard work of our exceptional team. We are committed to maintaining and even elevating our efforts in driving sustainability in our industry.

More and more hotel guests today expect a sustainable travel experience. Dedicated to a more sustainable lifestyle, they seek to reduce their overall carbon footprint – including that of their travels. When it comes to choosing their holiday accommodation, they are likely to prefer hotels that share their mindset. The MindClick Sustainability Assessment Program (MSAP) helps traveller and hotel brands to make well informed decisions in the jungle of labels and certifications.

The MindClick methodology rates candidates into three levels based on their scores: Starter, Achiever or Leader. Dometic achieved notably high scores in the rating, with emphasis on hotel impact, end-of-use considerations, packaging, and social/environmental aspects of production. That means that Dometic minibars are currently performing at "Leader Level", which is not only an achievement we are proud of, but also a motivation to keep up our efforts in developing sustainable solutions for the future.





Most Efficier 2024



## **DOUBLE STAR AWARD**

In addition to numerous other international awards, the Dometic HiPro minibar generation received the golden Star Award in the Food & Beverage category. This well-known award is voted by readers and decision-makers in the hotel industry and thus sets a clear exclamation mark behind this latest generation of minibars.

The Dometic MoBar was also successful and received the gold Star Award in the Technology category.





MORE INFORMATION ABOUT STAR AWARD



## **DOMETIC MINIBARS**

## Always at your service

Premium can't be measured. It's all about the first impression, elegant design, and the silence that your guests appreciate. What can be measured is efficiency. With improved cooling performance and up to 40% lower energy consumption, it's clear to see why the HiPro range is considered the world's best minibar. After more than 50 years in the hotel business and 6 million installed units, we're proud to say that we're pioneering the hotel industry. Again.

#### 1. COST REDUCTION

The new HiPro offers best-in-class energy efficiency – no matter which cooling technology is used.

#### 2. SUSTAINABILITY

We work hard to achieve even lower footprints within manufacturing as well as energy consumption.

## PIONEERING THE HOTEL INDUSTRY. AGAIN.

We believe in sustainable innovation for a better guest experience.

#### 3. GUEST EXPERIENCE

HiPro will not only deliver premium cooling performance – it is also an attractive and sales promoting feature in the guest room.

## 4. STRONG PARTNERSHIP

After more than 50 years in the hotel business we have a strong promise to ensure care free maintenance.

## **COOLING TECHNOLOGY**

Dometic HiPro minibars are available with three different cooling technologies: absorption, thermoelectric, and compressor cooling. All have been improved and refined in the new HiPro range with the best cooling capacity and lowest energy consumption on the market – up to 50 % less compared to standard units.

- Improved cooling performance
- Best-in-class energy efficiency
- Sustainable production and footprint
- Global sales and service network

## 1. ABSORPTION

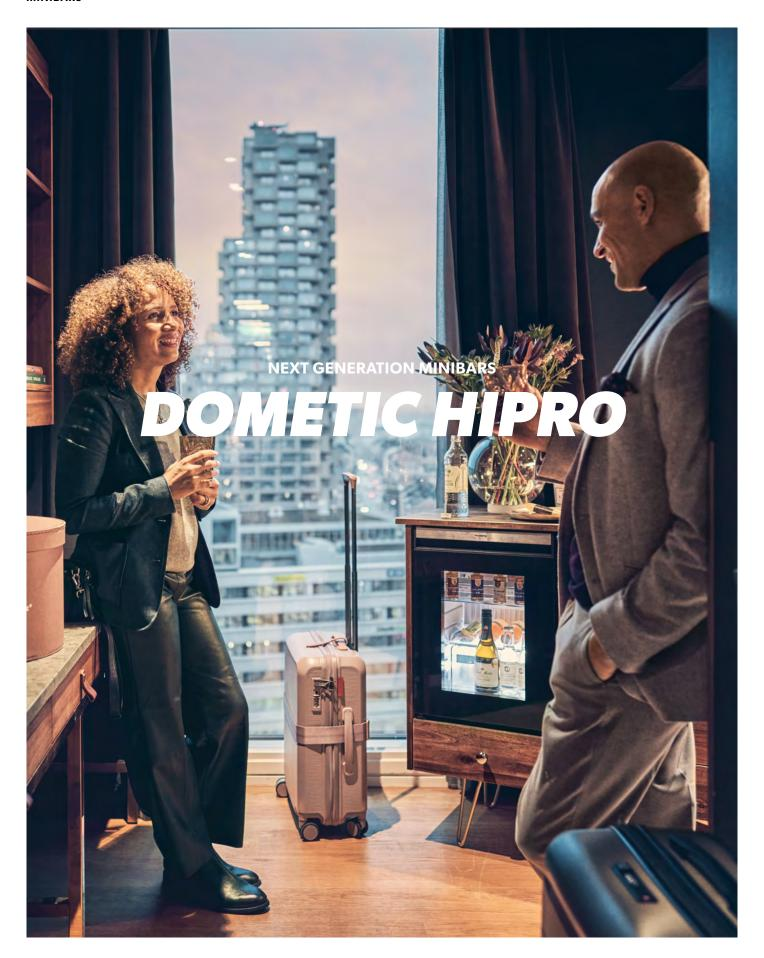
Up to 40% lower energy consumption.

## 2. THERMOELECTRIC (NTE)

Up to 20% lower energy consumption.

## 3. COMPRESSOR

Up to 50% lower energy consumption.



# WE DEVELOPED HIPRO WITH HOTEL GUESTS IN MIND

A well-stocked minibar is an expected and appreciated hotel room feature for well-traveled hotel guests. Let's have a deeper look at some outstanding features we offer to the market with the all-new HiPro minibar generation:

**Optional Locking Function** 

Intelligent modular system to choose between cooling technologies: Economical thermoelectric, long lasting powerful absorption cooling (chromate-free) or compressor cooling technology.

Menu Celebrating Illumination for highlighting your minibar menu (Evolution line only)

> Improved usability: Optimized interior for flexible arrangement of the minibar assortment.

Adjustable shelves at door opening angle of 90°; maximum door opening angle

Door shelves to fit 1.5 I bottles.



Aluminium handle (Evolution line only)

First class energy efficiency and silent cooling thanks new CPC logic (Continuous Performance Control System) with new adaptive control technology.

Unique clip & click sliding hinge for easy assembly.

Easy-to-clean, new look interior with hygienic, smooth surface without grooves and joints.

Frameless glass door

High quality tempered glass door shelves with decorative stainless steel trim. (Evolution line only)

1

## Lower energy consumption

Dometic's new HiPro range will reduce energy consumption by up to 50%.

2

## Premium quest experience

New HiPro will be an attractive and sales-promoting feature in the guest room.

3

## Improved cooling power

Improved cooling capabilities with updated and optimized functionality.

4

## A strong partner

With more than 50 years of experience and more than 6 million installed units; we are a proven partner.



Many business travellers are constantly on the move living a suitcase life. Most days represent hard work with long hours – arriving late to the room preparing for the next day's meeting while burning the midnight oil. That's why the minibar is a much-appreciated feature offering cold beverages and energizing snacks. For the leisure tourist, the hotel minibar is an opportunity to enjoy a cold beverage at the late arrival check-in, after a long city excursion and while getting ready for a fun night out - or perhaps waking up with a need to quench the thirst.











**Celebrating menu illumination** 

Top LED light



**Door-racks and balconies** 

Door-rack 1,5 L bottles



F





Adjustable shelf

Key lock

F



G







#### MODEL **ALPHA N30S ALPHA A30S ALPHA N40S ALPHA A40S ALPHA C40S** Thermoelectric Cooling technology Absorption Thermoelectric Absorption Compressor Model class (litre) 30 30 40 40 40 Storage volume (litre) 26 26 33 33 33 **Door type** Metal sheet door **Product dimensions** 520/384/415 520/384/446 550/405/435 550/405/466 550/405/481 $(H \times W \times D, mm)$ Can be built-in/integrated With ventilation With ventilation With ventilation With ventilation With ventilation Yes Yes Yes Sliding hinge kit Yes Yes Variable door hinge Yes Yes Yes Yes Yes **LED** interior light LED top light Input rating (W) 55 60-70 55 60-70 45 **Energy consumption** 0.259 0.535 0.262 0.576 0.130 (kWh/24h)Noise level (dB[A]) 0 0 0 33 **Energy class** G G С **Features** • Noiseless Noiseless • Noiseless • Noiseless High performance · Low energy • 1 x door rack Low energy • 2 x door rack Lowest energy • 1 x plastic shelf consumptionconsumption • 1 x plastic shelf consumption 1 x door rack Adjustable shelf 2 x door rack Adjustable shelf Integrated silent • 1 x plastic shelf Long lasting 1 x plastic shelf Long lasting mode

Gâ



**Options** 

**HIPRO LINE** 

**TECHNICAL DATA** 



• Adjustable shelf

Key lock



technology

Key lock



technology

Key lock



2 x door rack1 x plastic shelfAdjustable shelf

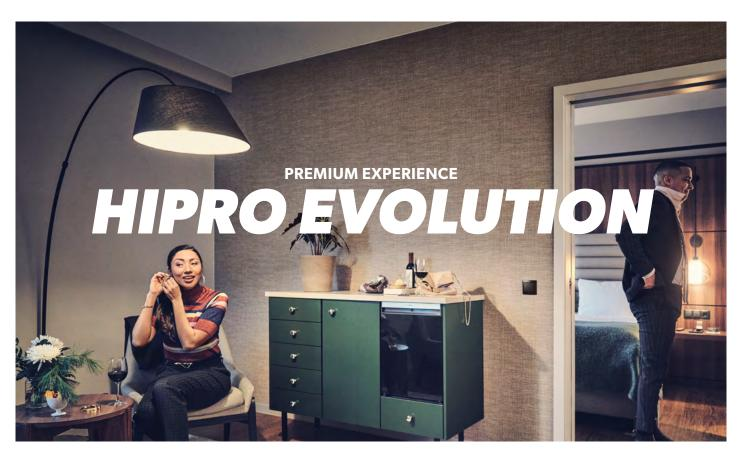
Key lock

ALPHA N30S ALPHA A30S

ALPHA N40S

ALPHA A40S

ALPHA C40S



A sustainable minibar is a smart minibar. The new Dometic HiPro range is just that. It's also more efficient with improved cooling and up to 40% less energy consumption. Add to that the first chromate-free absorption inhibitor on the market and sustainability is an easy choice. After more than 50 years in the hotel business and 6 million installed units, we're proud to say that we're pioneering the hotel industry. Again.







## **Shelves**

Tempered glass with decorative trim



## **Celebrating menu illumination**

 $Ambient\,LED\,lights\,top+bottom$ 



## **Door-racks and balconies**

Door-rack 1,5 L bottles with tempered glass and decorative trim









## HIPRO LINE TECHNICAL DATA

| MODEL                             | EVOLUTION N30S  | EVOLUTION A30S  | EVOLUTION N40S  | EVOLUTION A40S  |
|-----------------------------------|---|---|---|---|
| Cooling technology                | Thermoelectric  | Absorption  | Thermoelectric  | Absorption  |
| Model class (litre)               | 30  | 30  | 40  | 40  |
| Storage volume (litre)            | 26  | 26  | 33  | 33  |
| Door type                         | Stainless steel door  | Stainless steel door  | Stainless steel door  | Stainless steel door  |
| Product dimensions<br>(H×W×D, mm) | 520/384/415   | 520/384/446   | 550/405/435   | 550/405/466   |
| Can be built-in/integrated        | With ventilation  | With ventilation  | With ventilation  | With ventilation  |
| Sliding hinge kit                 | Yes   | Yes   | Yes   | Yes   |
| Variable door hinge               | Yes   | Yes   | Yes   | Yes   |
| LED interior light                | Ambient top + bottom  |
| Input rating (W)                  | 55  | 60–70   | 55  | 60–70   |
| Energy consumption (kWh/24 h)     | 0.259   | 0.535   | 0.262   | 0.576   |
| Noise level (dB[A])               | 0   | 0   | 0   | 0   |
| Energy class                      | F   | G   | F   | G   |
| Features                          | Noiseless Low energy consumption Ambient illumination 1 x door rack with decorative trim 1 x tempered glass shelf Adjustable shelf Aluminium handle Decorative panel on | Noiseless Low energy consumption Ambient illumination 1 x door rack with decorative trim 1 x tempered glass shelf Aluminium handle Adjustable shelf Decorative panel on | Noiseless Low energy consumption Ambient illumination 2 x door rack with decorative trim 2 x tempered glass shelf Adjustable shelf Aluminium handle Decorative panel on | Noiseless Low energy consumption Ambient illumination 2 x door rack with decorative trim 2 x tempered glass shelf Aluminium handle Adjustable shelf Decorative panel on |

evaporator

• Long lasting technology

Key lock



Options



evaporator

Key lock



evaporator

Key lock



evaporator
• Long lasting technology

Key lock

**EVOLUTION N30S** 

**EVOLUTION A30S** 

**EVOLUTION N40S** 

**EVOLUTION A40S** 

See the replacement guide on p. 30 and 31 which new HiPro can replace your existing minibar.



| MODEL                             | EVOLUTION N30G  | EVOLUTION A30G   |
|-----------------------------------|---|--|
| Cooling technology                | Thermoelectric  | Absorption   |
| Model class (litre)               | 30  | 30   |
| Storage volume (litre)            | 26  | 26   |
| Doortype                          | Transparent glass door  | 3 layer transparent glass door   |
| Product dimensions<br>(H×W×D, mm) | 520/384/415   | 520/384/446  |
| Can be built-in/integrated        | With ventilation  | With ventilation   |
| Sliding hinge kit                 | No  | No   |
| Variable door hinge               | Yes   | Yes  |
| LED interior light                | Ambient top + bottom  | Ambient top + bottom   |
| Input rating (W)                  | 55  | 60–70  |
| Energy consumption (kWh/24 h)     | 0.426   | 0.641  |
| Noise level (dB[A])               | 0   | 0  |
| Energy class                      | G   | G  |
| Features                          | <ul> <li>Noiseless</li> <li>Low energy consumption</li> <li>Ambient illumination</li> <li>1 x door rack with decorative trim</li> <li>1 x tempered glass shelf</li> <li>Adjustable shelf</li> <li>Aluminium handle</li> <li>Decorative panel on evaporator</li> </ul> | <ul> <li>Noiseless</li> <li>Ambient illumination</li> <li>1 x door rack with decorative trim</li> <li>1 x tempered glass shelf</li> <li>Aluminium handle</li> <li>Adjustable shelf</li> <li>Decorative panel on evaporator</li> <li>Long lasting technology</li> </ul> |
| Options                           | Key lock  | Key lock   |







**EVOLUTION A30G 3G** 



HIPRO LINE
TECHNICAL DATA













| MODEL                             | EVOLUTION N40G  | EVOLUTION A40G   | EVOLUTION C40G  |
|-----------------------------------|---|--|---|
| Cooling technology                | Thermoelectric  | Absorption   | Compressor  |
| Model class (litre)               | 40  | 40   | 40  |
| Storage volume (litre)            | 33  | 33   | 33  |
| Door type                         | Transparent glass door  | 3 layer transparent glass door   | Transparent glass door  |
| Product dimensions<br>(H×W×D, mm) | 550/405/435   | 550/405/466  | 550/405/481   |
| Can be built-in/integrated        | With ventilation  | Withventilation  | With ventilation  |
| Sliding hinge kit                 | No  | No   | No  |
| Variable door hinge               | Yes   | Yes  | Yes   |
| LED interior light                | Ambient top + bottom  | Ambient top + bottom   | Ambient top + bottom  |
| Input rating (W)                  | 55  | 60–70  | 45  |
| Energy consumption<br>(kWh/24 h)  | 0.435   | 0.646  | 0.153   |
| Noise level (dB[A])               | 0   | 0  | 33  |
| Energy class                      | G   | G  | С   |
| Features                          | <ul> <li>Noiseless</li> <li>Low energy consumption</li> <li>Ambient illumination</li> <li>2 x door rack with decorative trim</li> <li>2 x tempered glass shelf</li> <li>Adjustable shelf</li> <li>Aluminium handle</li> <li>Decorative panel on evaporator</li> </ul> | <ul> <li>Noiseless</li> <li>Ambient illumination</li> <li>2 x door rack with decorative trim</li> <li>2 x tempered glass shelf</li> <li>Aluminium handle</li> <li>Adjustable shelf</li> <li>Decorative panel on evaporator</li> <li>Long lasting technology</li> </ul> | <ul> <li>High performance</li> <li>Lowest energy consumption</li> <li>Integrated silent mode</li> <li>2 x door rack</li> <li>2 x tempered glass shelf</li> <li>Aluminium handle</li> <li>Adjustable shelf</li> <li>Decorative panel on evaporato</li> </ul> |
| Options                           | Key lock  | Key lock   | Key lock  |







**EVOLUTION A40G 3G** 



**EVOLUTION C40G** 

See the replacement guide on p. 30 and 31 which new HiPro can replace your existing minibar.



The Dometic HiPro 60 litre class minibar generation is available within the Alpha and Evolution range with different, stylish door designs left or right hinged.

Both ranges use the proven Dometic compressor cooling technology to generate efficient, quiet and powerful comfort for hotel guests.

The state-of-the-art design of Dometic HiPro will help you create a premium in-room feeling. With sleek design, elegant illumination and crystal clear doors, invite your guests to treat themselves to something special.





## THE HIPRO 60 LTR. MINIBAR GENERATION



- Available as Solid Door or Glass Door
- Door handle plastic
- 2 pcs. plastic shelves
- 7 variable slots for shelves
- Transparent balcony
- Top LED light
- Slider kit included for Solid Doors
- Silent mode for compressor
- Dimension (H x W x D): 565 x 490 x 510 mm



- Available as Solid Door or Glass Door
- Door handle Stainless Steel Hot Foil
- 2 pcs. frosted glass shelves with trim
- 7 variable slots for shelves
- Transparent balcony with trim
- Top and bottom LED light
- Slider kit included for Solid Doors
- Silent mode for compressor
- Optional Lock
- Dimension (H x W x D): 565 x 490 x 510 mm



Transparent door racks to fit 1,5L bottles



Decorative back cover and shelves



Seven positions to suit different size of bottles



Alluring illumination to promote sales







| TECHNICAL DATA |
|----------------|
|----------------|

| MODEL                                 | ALPHA C60S  |  |
|---------------------------------------|---|--|
| Cooling technology                    | Compressor  |  |
| Model class (litre)                   | 60  |  |
| Storage volume (litre)                | 49  |  |
| Door Type                             | solid door  |  |
| Product Dimensions<br>(H x W x D, mm) | 565/490/510   |  |
| Can be built-in/integrated            | With ventilation  |  |
| Sliding hinge kit                     | Yes   |  |
| Variable door hinge                   | Yes   |  |
| LED Interior light                    | Top light   |  |
| Input rating (W)                      | 45  |  |
| Engery consumption (kWh/24 h)         | 0,146   |  |
| Noise level (dB[A])                   | 36  |  |
| Energy Class                          | D   |  |
| Features                              | <ul> <li>High performance</li> <li>Lowest energy consumption</li> <li>Integrated silent mode</li> <li>2 x plastic shelf</li> <li>7 position shelf slots</li> <li>2 x transparent balcony</li> </ul> |  |



ALPHA C60S

EA



| MODEL                                     | EVOLUTION C60S  | EVOLUTION C60G  |
|---|---|---|
| Cooling technology                        | Compressor  | Compressor  |
| Model class (litre)                       | 60  | 60  |
| Storage volume (litre)                    | 49  | 49  |
| Door Type                                 | Stainless steel door  | Transparent glass door  |
| <b>Product Dimensions</b> (H x W x D, mm) | 565/490/510   | 565/490/510   |
| Can be built-in/integrated                | With ventilation  | With ventilation  |
| Sliding hinge kit                         | Yes   | No  |
| Variable door hinge                       | Yes   | Yes   |
| LED Interior light                        | Ambient top + bottom  | Ambient top + bottom  |
| Input rating (W)                          | 45  | 45  |
| Engery consumption (kWh/24 h)             | 0,146   | 0,22  |
| Noise level (dB[A])                       | 36  | 36  |
| Energy Class                              | D   | E   |
| Features                                  | <ul> <li>High performance</li> <li>Lowest energy consumption</li> <li>Integrated silent mode</li> <li>2 x frosted glass shelf with trim</li> <li>7 position shelf slots</li> <li>2 x transparent balcony with trim</li> </ul> | <ul> <li>High performance</li> <li>Lowest energy consumption</li> <li>Integrated silent mode</li> <li>2 x frosted glass shelf with trim</li> <li>7 position shelf slots</li> <li>2 x transparent balcony with trim</li> </ul> |
| Options                                   | Key lock  | Key lock  |




HIPRO LINE TECHNICAL DATA Most Efficie
2024





**EVOLUTION C60G** 



Convenient slide-out access, noiseless operation, low energy consumption: Dometic drawer minibars set new standards in design and efficiency. Dometic DM 20 is the world's first noiseless 20-litre class drawer minibar. Having the same width as conventional 30-litre absorption minibars, it will easily replace them. Dometic DM 50 provides 50 litres capacity in an award-winning design featuring an automatic slide-out tray for snacks and mini bottles and an adjustable drawer for bottles and cans.

- Unique design for convenient slide-out access
- Thermoelectric cooling unit for low energy consumption
- Noiseless cooling comfort
- Patented and design awarded technology









#### TECHNICAL DATA

| MODEL  | DM 20 D/F  | DM 50 NTE D/F  |
|--|--|--|
| Model class (litre)                            | 20   | 50   |
| Storage volume (litre)                         | 15.8   | 45   |
| Cabinet colors                                 | Anthracite   | Anthracite   |
| Dimensions built-in version (H × W × D, in mm) | DM 20 D: 365 × 384 × 428<br>DM 20 F: 365 × 384 × 398   | DM 50 NTE D: 418 × 550 × 524<br>DM 50 NTE F: 418 × 550 × 496   |
| Can be built-in/integrated                     | with ventilation   | with ventilation   |
| LED interior light                             | •  | •  |
| Input rating (W)                               | 52   | 75   |
| Energy consumption (kWh/24 h)                  | 0.3  | 0.33   |
| Noise level (dB[A])                            | 0  | 0  |
| Features                                       | <ul> <li>Highly flexible system of dividers and bottle fingers</li> <li>DM 20 D: with a decorative anthracite panel and handle</li> <li>DM 20 F: prepared for a decor panel to match the furniture design of the room</li> </ul> | <ul> <li>Highly flexible system of dividers and bottle fingers</li> <li>DM 50 D: with a decorative anthracite panel and handle</li> <li>DM 50 F: prepared for a decor panel to match the furniture design of the room</li> </ul> |
| Options  | • Lock   | • Lock   |



#### **Pull-out cool**

Removeable and smooth running sliding rails for convenient use.



## Light the way

LED interior light – nicely features the snacks and beverages inside.



## Organized storage

Simply slides out and self closing drawer provides easy access to the contents.



D Version F Version

## D models with Dometic front panel – F models with a front panel of your choice

**D Version:** Door with anthracite grey Dometic front panel and handle

**F Version:** Door with plain front allowing the designer and furniture manufacturer to complete the door finish with a custom front panel based on our specifications (dimensions/thickness/weight)



Energy-saving made easy. Our Classic Line models bring cooling comfort to hotels and residences. Equipped with innovative and energy-efficient absorption cooling technology, Classic Line minibars combine silent service and maintenance-free convenience with added value. All models feature energy-efficient Fuzzy Logic temperature regulation, automatic defrost and well proven Dometic design, inside and out.



RH 429 LDAG



**Flexible storage**Highly flexible shelving system.



**Optional handle**The minibar can optionally be equipped with a handle. (RH 429 LDAG and RH 418 NTEG.)



Variable door hinge
Easy to change from right to left hand hinge.

















| MODEL   | RH 429 LDAG  | RH 429 LD  | RH 418 NTEG   | RH 418 NTE  |
|---|--|--|---|---|
| Model class (litre)   | 20   | 20   | 20  | 20  |
| Storage volume (litre)  | 18   | 18   | 20  | 20  |
| Cabinet color   | Anthracite   | Anthracite   | Anthracite  | Anthracite  |
| $ \begin{array}{l} \textbf{Dimensions built-in version} \\ (\textbf{H}\times \textbf{W}\times \textbf{D},  \textbf{mm}) \end{array} $ | 435×422×384  | 435×422×384  | 435×422×350   | 435×422×350   |
| Glass door  | Yes  | No   | Yes   | No  |
| Can be built-in/integrated  | •  | •  | •   | •   |
| Sliding hinge   | -  | •  | •   | •   |
| Variable door hinge   | •  | •  | •   | •   |
| LED interior light  | •  | •  | •   | •   |
| Input rating (W)  | 75   | 65   | 65  | 65  |
| Energy consumption (kWh/24 h)   | 0.74   | 0.63   | 0.222   | 0.222   |
| Noise level (dB[A])   | 0  | 0  | 0   | 0   |
| Features  | 1 adjustable metal shelf<br>with recess for tall bottles     Glass door with aluminium<br>frame  | 1 door rack for smaller bottles     1 adjustable metal     shelf with recess for     tall bottles  | 1 adjustable metal shelf<br>with recess for tall bottles     Glass door with aluminium<br>frame | 1 door rack for smaller bottles     1 adjustable metal shelf with<br>recess for tall bottles      |
| Options   | LED door opening control     Temperature setting     by remote control     Also available as stand-alone     model (FS version)     Door handle     Lock | LED door opening control     Temperature setting     by remote control     Also available as stand-alone     model (FS version)     Lock | LED door opening control     Temperature setting     by remote control     Door handle     Lock | LED door opening control     Temperature setting     by remote control     Sliding hinge     Lock |









RH 429 LDAG

RH 429 LD

RH 418 NTEG

RH 418 NTE

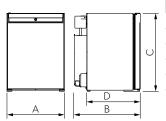
## **VENTILATION GUIDELINES**

## HIPRO MINIBARS AND HIPRO CARE **MINIFRIDGES**

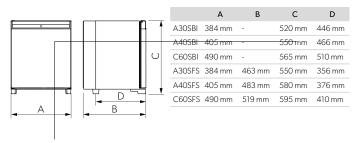
Dometic absorption fridges are equipped with an electrically heated cooling unit which is virtually silent in operation. The heat which the cooling unit extracts from the refrigerator interior is emitted at the back of the fridge. If you have a free-standing model, sufficient ventilation is provided in most cases. If you want to integrate the fridge into a piece of furniture, however, the following instructions need to met.

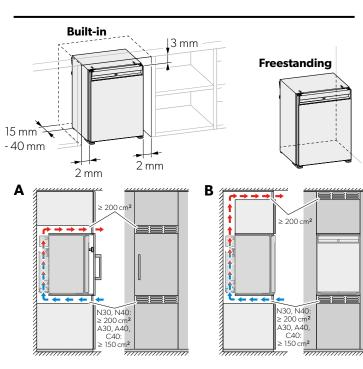
Please note that there must be sufficient room for ventilation behind the refrigerator to prevent heat build-up. During installation, make sure that the refrigerator is standing on a stable, level surface, and not directly near a heat source.

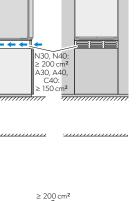
You can find all our documents, manuals and guidelines at documents. dometic.com.

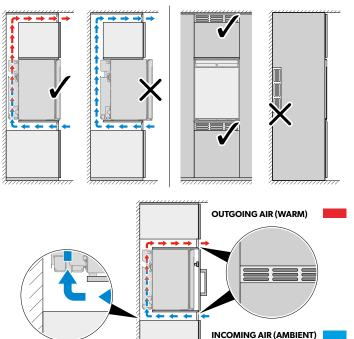


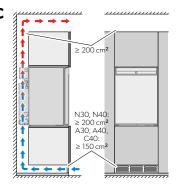
|     | Α      | В      | С      | D      |
|-----|--------|--------|--------|--------|
| A30 | 384 mm | 446 mm | 520 mm | 356 mm |
| N30 | 384 mm | 415 mm | 520 mm | 356 mm |
| A40 | 405 mm | 466 mm | 550 mm | 376 mm |
| N40 | 405 mm | 435 mm | 550 mm | 376 mm |
| C40 | 405 mm | 481 mm | 550 mm | 376 mm |
|     |        |        |        |        |

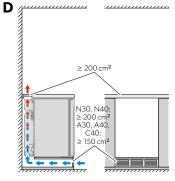







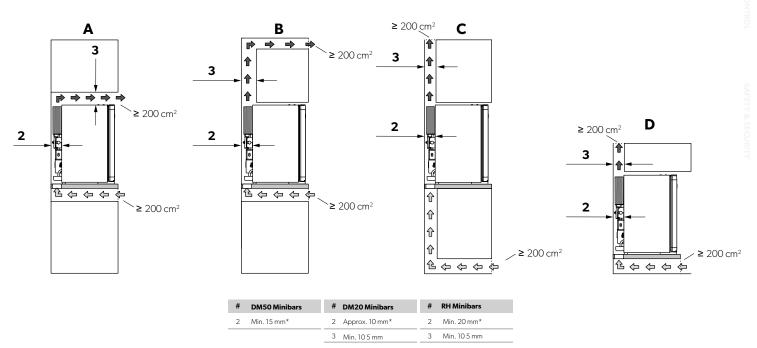








## **RH & DM20 MINIBARS**



\*Between the minibar's back (incl. the cooling unit) and the surrounding structure

## Important note

Please read these instructions carefully and follow all instructions, guidelines, and warnings included in all our product manuals in order to ensure that you install, use, and maintain our products properly at all times.

By using our products, you hereby confirm that you have read all instructions, guidelines, and warnings carefully and that you understand and agree to abide by the terms and conditions as set forth herein. You agree to use our products only for the intended purpose and application and in accordance with the instructions, guidelines, and warnings as set forth in the product manuals as well as in accordance with all applicable laws and regulations. A failure to read and follow the instructions and warnings set forth herein may result in an injury to yourself and others, damage to your product or damage to other property in the vicinity. Our product manuals, including the instructions, guidelines, and warnings, and related documentation, may be subject to changes and updates. For up-to-date product information, please visit dometic.com.

FOOD & BEVERAGE

## HIPRO REPLACEMENT GUIDE

## Which new dometic hipro minibar can replace your old minibar

| OLD MODEL                    | TOTAL<br>VOLUME | OUTER PRODUCT<br>DIMENSIONS<br>(H X W X D IN MM) | COOLING<br>TECHNOLOGY | NEW MODEL            | TOTAL<br>VOLUME | OUTER PRODUCT<br>DIMENSIONS<br>(H X W X D IN MM) | INNER PRODUCT<br>DIMENSIONS<br>(H x W x D w/ DR* / D<br>w/o DR* IN MM) | COOLING<br>TECHNOLOGY |
|------------------------------|-----------------|--|-----------------------|----------------------|-----------------|--|--|-----------------------|
|                              |                 |  |                       | HiPro Evolution A30S | 27L             | 520 x 384 x 446                                  | 406 x 278 x 114/ 222   | Absorption            |
| <b>HiPro 3000</b> 26L        | 527 x 388 x 418 | Absorption                                       | Alternative:          |                      |                 |  |  |                       |
|                              |                 |  |                       | HiPro Evolution N30S | 27L             | 520 x 384 x 415                                  | 406 x 278 x 114/222  | Thermoelectric        |
|                              |                 |  | Absorption            | HiPro Evolution A40S | 33L             | 550 x 405 x 466                                  | 436 x 299 x 135/242  | Absorption            |
| HiPro 4000                   | 34L             | 559 x 405 x 452                                  |                       | Alternative:         |                 |  |  |                       |
|                              |                 |  |                       | HiPro Evolution N40S | 33L             | 550 x 405 x 435                                  | 436 x 299 x 135/242  | Thermoelectric        |
|                              |                 |  |                       | HiPro Evolution C60S | 49L             | 565 x 490 x 510                                  | 451 x 356 x 167/237  | Compressor            |
| HiPro 6000                   | 48L             | 568 x 490 x 475                                  | Absorption            | Alternative:         |                 |  |  |                       |
|                              |                 |  |                       | HiPro Evolution A40S | 33L             | 550 x 405 x 466                                  | 436 x 299 x 135/242  | Absorption            |
|                              |                 |  |                       | HiPro Evolution A40G | 33L             | 550 x 405 x 466                                  | 436 x 299 x 135/242  | Absorption            |
| HiPro Vision<br>(Glass Door) | 34L             | 559 x 405 x 465                                  | Absorption            | Alternative:         |                 |  |  |                       |
|                              |                 |  |                       | HiPro Evolution N40G | 33L             | 550 x 405 x 435                                  | 436 x 299 x 135/242  | Thermoelectric        |
|                              |                 |  |                       | HiPro Alpha A30S     | 27L             | 520 x 384 x 446                                  | 406 x 278 x 114/222  | Absorption            |
|                              |                 |  | HiPro Evolution A30S  | 27L                  | 520 x 384 x 446 | 406 x 278 x 114/ 222                             | Absorption   |                       |
| RH 131                       | 31L             | 524 x 380 x 445                                  | Absorption            | Alternative:         |                 |  |  |                       |
|                              |                 |  |                       | HiPro Alpha N30S     | 27L             | 520 x 384 x 415                                  | 406 x 278 x 114/222  | Thermoelectric        |
|                              |                 |  |                       | HiPro Evolution N30S | 27L             | 520 x 384 x 415                                  | 406 x 278 x 114/222  | Thermoelectric        |
|                              |                 |  | Absorption            | HiPro Alpha A40S     | 33L             | 550 x 405 x 466                                  | 436 x 299 x 135/242  | Absorption            |
|                              |                 |  |                       | HiPro Evolution A40S | 33L             | 550 x 405 x 466                                  | 436 x 299 x 135/242  | Absorption            |
| RH 141                       | 41L             | 554 x 422 x 451                                  |                       | Alternative:         |                 |  |  |                       |
|                              |                 |  |                       | HiPro Alpha N40S     | 33L             | 550 x 405 x 435                                  | 436 x 299 x 135/242  | Thermoelectric        |
|                              |                 |  |                       | HiPro Evolution N40S | 33L             | 550 x 405 x 435                                  | 436 x 299 x 135/242  | Thermoelectric        |
|                              |                 | L 522 x 384 x 410                                | Absorption            | HiPro Alpha A30S     | 27L             | 520 x 384 x 446                                  | 406 x 278 x 114/222  | Absorption            |
|                              |                 |  |                       | HiPro Evolution A30S | 27L             | 520 x 384 x 446                                  | 406 x 278 x 114/222  | Absorption            |
| RH 430 LD                    | 26L             |  |                       | Alternative:         |                 |  |  |                       |
|                              |                 |  |                       | HiPro Alpha N30S     | 27L             | 520 x 384 x 415                                  | 406 x 278 x 114/222  | Thermoelectric        |
|                              |                 |  |                       | HiPro Evolution N30S | 27L             | 520 x 384 x 415                                  | 406 x 278 x 114/222  | Thermoelectric        |
|                              |                 |  | Absorption            | HiPro Evolution A30G | 27L             | 520 x 384 x 446                                  | 406 x 278 x 114/222  | Absorption            |
| RH 430 LG<br>(Glass Door)    | 27L             | 522 x 384 x 420                                  |                       | Alternative:         |                 |  |  |                       |
| (0.000 200.)                 |                 |  |                       | HiPro Evolution N30G | 27L             | 520 x 384 x 415                                  | 406 x 278 x 114/222  | Thermoelectric        |
|                              |                 |  | Thermoelectric        | HiPro Alpha N30S     | 27L             | 520 x 384 x 415                                  | 406 x 278 x 114/222  | Thermoelectric        |
|                              |                 | L 522 x 384 x 395                                |                       | HiPro Evolution N30S | 27L             | 520 x 384 x 415                                  | 406 x 278 x 114/222  | Thermoelectric        |
| RH 430 NTE                   | 24L             |  |                       | Alternative:         |                 |  |  |                       |
|                              |                 |  |                       | HiPro Alpha A30S     | 27L             | 520 x 384 x 446                                  | 406 x 278 x 114/ 222   | Absorption            |
|                              |                 |  |                       | HiPro Evolution A30S | 27L             | 520 x 384 x 446                                  | 406 x 278 x 114/ 222   | Absorption            |


| OLD MODEL                  | TOTAL<br>VOLUME | OUTER PRODUCT<br>DIMENSIONS<br>(HXWXDINMM) | COOLING<br>TECHNOLOGY | NEW MODEL            | TOTAL<br>VOLUME | OUTER PRODUCT<br>DIMENSIONS<br>(H X W X D IN MM) | INNER PRODUCT<br>DIMENSIONS<br>(H x W x D w/ DR* / D<br>w/o DR* IN MM) | COOLING<br>TECHNOLOGY |
|----------------------------|-----------------|--|-----------------------|----------------------|-----------------|--|--|-----------------------|
|                            |                 |  |                       | HiPro Evolution A30S | 27L             | 520 x 384 x 446                                  | 406 x 278 x 114/ 222   | Absorption            |
| <b>RH 439</b> 25L 5        | 522 x 380 x 434 | Absorption                                 | Alternative:          |                      |                 |  |  |                       |
|                            |                 |  | HiPro Evolution N30S  | 27L                  | 520 x 384 x 415 | 406 x 278 x 114/ 222                             | Thermoelectric   |                       |
| RH 439                     |                 |  |                       | HiPro Evolution A30G | 27L             | 520 x 384 x 446                                  | 406 x 278 x 114/ 222   | Absorption            |
| LDAG<br>(Glass Door)       | 26L             | 522 x 380 x 434                            | Absorption            | Alternative:         |                 |  |  |                       |
| (Glass Door)               |                 |  |                       | HiPro Evolution N30G | 27L             | 520 x 384 x 415                                  | 406 x 278 x 114/ 222   | Thermoelectric        |
|                            |                 |  |                       | HiPro Alpha A40S     | 33L             | 550 x 405 x 466                                  | 436 x 299 x 135/242  | Absorption            |
|                            |                 |  |                       | HiPro Evolution A40S | 33L             | 550 x 405 x 466                                  | 436 x 299 x 135/242  | Absorption            |
| RH 440 LD                  | 36L             | 554 x 401 x 446                            | Absorption            | Alternative:         |                 |  |  |                       |
|                            |                 |  |                       | HiPro Alpha N40S     | 33L             | 550 x 405 x 435                                  | 436 x 299 x 135/242  | Thermoelectric        |
|                            |                 |  |                       | HiPro Evolution N40S | 33L             | 550 x 405 x 435                                  | 436 x 299 x 135/242  | Thermoelectric        |
|                            |                 |  |                       | HiPro Evolution A40G | 33L             | 550 x 405 x 466                                  | 436 x 299 x 135/242  | Absorption            |
| RH 440 LG                  | 37L             | 554 x 401 x 456                            | Absorption            | Alternative:         |                 |  |  |                       |
| (Glass Door)               | 3/L             | 334 X 401 X 430                            | Absorption            | HiPro Evolution N40G | 33L             | 550 x 405 x 435                                  | 436 x 299 x 135/242  | Thermoelectric        |
|                            |                 |  |                       | HiPro Evolution C40G | 33L             | 550 x 405 x 481                                  | 436 x 299 x 135/242  | Compressor            |
|                            |                 |  |                       | HiPro Alpha N40S     | 33L             | 550 x 405 x 435                                  | 436 x 299 x 135/242  | Thermoelectric        |
|                            |                 |  | HiPro Evolution N40S  | 33L                  | 550 x 405 x 435 | 436 x 299 x 135/242                              | Thermoelectric   |                       |
| RH 440 NTE                 | 32L             | 554 x 401 x 425                            | Thermoelectric        | Alternative:         |                 |  |  |                       |
|                            |                 |  |                       | HiPro Alpha A40S     | 33L             | 550 x 405 x 466                                  | 436 x 299 x 135/242  | Absorption            |
|                            |                 |  |                       | HiPro Evolution A40S | 33L             | 550 x 405 x 466                                  | 436 x 299 x 135/242  | Absorption            |
|                            |                 |  |                       | HiPro Evolution A40S | 33L             | 550 x 405 x 466                                  | 436 x 299 x 135/242  | Absorption            |
| RH 449                     | 32L             | 580 x 422 x 440                            | Absorption            | Alternative:         |                 |  |  |                       |
|                            |                 |  |                       | HiPro Evolution N40S | 33L             | 550 x 405 x 435                                  | 436 x 299 x 135/242  | Thermoelectric        |
| RH 449                     |                 | 552 x 422 x 439                            |                       | HiPro Evolution A40G | 33L             | 550 x 405 x 466                                  | 436 x 299 x 135/242  | Absorption            |
| LDAG                       | 33L             |  | Absorption            | Alternative:         |                 |  |  |                       |
| (Glass Door)               |                 |  |                       | HiPro Evolution N40G | 33L             | 550 x 405 x 435                                  | 436 x 299 x 135/242  | Thermoelectric        |
|                            |                 | 563 x 486 x 474                            | Absorption            | HiPro Alpha C60S     | 49L             | 565 x 490 x 510                                  | 451 x 356 x 167/237  | Compressor            |
| RH 460 LD                  | 55L             |  |                       | Alternative:         |                 |  |  |                       |
|                            |                 |  |                       | HiPro Alpha A40S     | 33L             | 550 x 405 x 466                                  | 436 x 299 x 135/242  | Absorption            |
|                            |                 | 563 x 486 x 484                            | Absorption            | HiPro Evolution C60G | 49L             | 565 x 490 x 510                                  | 451 x 356 x 237/167  | Compressor            |
| RH 460 LG<br>(Glass Door)  | 55L             |  |                       | Alternative:         |                 |  |  |                       |
|                            |                 |  |                       | HiPro Evolution A40G | 33L             | 550 x 405 x 466                                  | 436 x 299 x 135/242  | Absorption            |
|                            |                 | 554 x 401 x 446                            |                       | HiPro Evolution A40S | 33L             | 550 x 405 x 466                                  | 436 x 299 x 135/242  | Absorption            |
| <b>RH 548</b> 40L          | 40L             |  | Absorption            | Alternative:         |                 |  |  |                       |
|                            |                 |  |                       | HiPro Evolution N40S | 33L             | 550 x 405 x 435                                  | 436 x 299 x 135/242  | Thermoelectric        |
| <b>CL 440 LDC</b> 34       | 34L             | 554 v 401 v 440                            | Compressor            | Hipro Alpha C40S     | 33L             | 550 x 405 x 481                                  | 436 x 299 x 135/242  | Compressor            |
| CL 440 LDC                 | 34L             | 34L 554 x 401 x 440                        |                       | Hipro Evolution C40S | 33L             | 550 x 405 x 481                                  | 436 x 299 x 135/242  | Compressor            |
| CL 440 LGC                 | 34L             | EE 4 v 401 ·· 450                          | Compresser            | Hipro Alpha C40S     | 33L             | 550 x 405 x 481                                  | 436 x 299 x 135/242  | Compressor            |
| (Glass Door)               | 34L             | 554 x 401 x 450                            | Compressor            | Hipro Evolution C40S | 33L             | 550 x 405 x 481                                  | 436 x 299 x 135/242  | Compressor            |
| CL 460 LDC                 | 49L             | 562 x 485 x 475                            | Compressor            | HiPro Alpha C60S     | 49L             | 565 x 490 x 510                                  | 451 x 356 x 167/237  | Compressor            |
| CL 460 LGC<br>(Glass Door) | 49L             | 562 x 485 x 485                            | Compressor            | HiPro Evolution C60G | 49L             | 565 x 490 x 510                                  | 451 x 356 x 237/167  | Compressor            |
| (Glass Door)               |                 |  |                       |                      |                 |  |  |                       |

 $<sup>^*</sup>w/\ DR + w/o\ DR : Referring\ to\ the\ depth\ with\ (including)\ Door\ Rack\ and\ without\ Door\ Rack.$ 

## **SAFETY SOLUTIONS**







# FROM STANDARD TO PREMIUM

## The range of Dometic proSafe models

Security is an essential requirement for hotel guests, and one of the main reasons for choosing or discarding a destination and a hotel. The Dometic Group aware of this, is always developing and improving all of its products in order to meet the needs of customers.

The latest product innovation Dometic has launched is a proSafe range which goes one step further in terms of design, functionality, technology and security. This proSafe range has a very modern design with a color display, an illuminated keypad, the latest anti-tampering system and a new website platform which offers the possibility to

operate the safe with the strictest security. The elegant cabinets of the new proSafe generation have rounded corners and edges for enhanced safety. Contemporary design.

- Master key
- LED interior light
- iAudit system unique in the industry
- Remote Emergency Opening System (REOS 2.0)
   ultimate security and user comfort
- Battery level check



## 1 2 3 4 5 6 7 8 9 CLEAR 0 CLOSE

## **Premium Class**

Excellence in form and function: Dometic innovations like iAudit tracking and the REOS Remote Emergency Opening System ensure security on all levels.

## **Standard Class**

High security level combined with easy operation for perfect comfort and convenience.

## PRODUCT FINDER - THE QUICK WAY TO FIND THE RIGHT PRODUCT

## **Laser-cut door**

Our doors are precisely cut and crafted by a laser beam. This allows us to achieve 100% accuracy in dimensions and an extremely small clearance between the door and casing, making the door impossible to pry open.

## **Anti-Tamper system**

With the anti-tampering system, Dometic offers a unique security feature for their models. All anti-tampering manipulation attempts are recorded in the electronic of the safe and can be tracked back at any time.

#### **REOS** code

REOS stands for Dometic's Remote Emergency Opening System. The emergency-opening system from Dometic is based on an innovative encoding system. The unique solution combines advanced electronics with state-of-the-art online technology to allow simple yet highly secure emergency opening by authorised hotel staff.

## **Premium iAudit**

All operations effected on a safe must be documented – for your own security and for your insurance provider. This is where

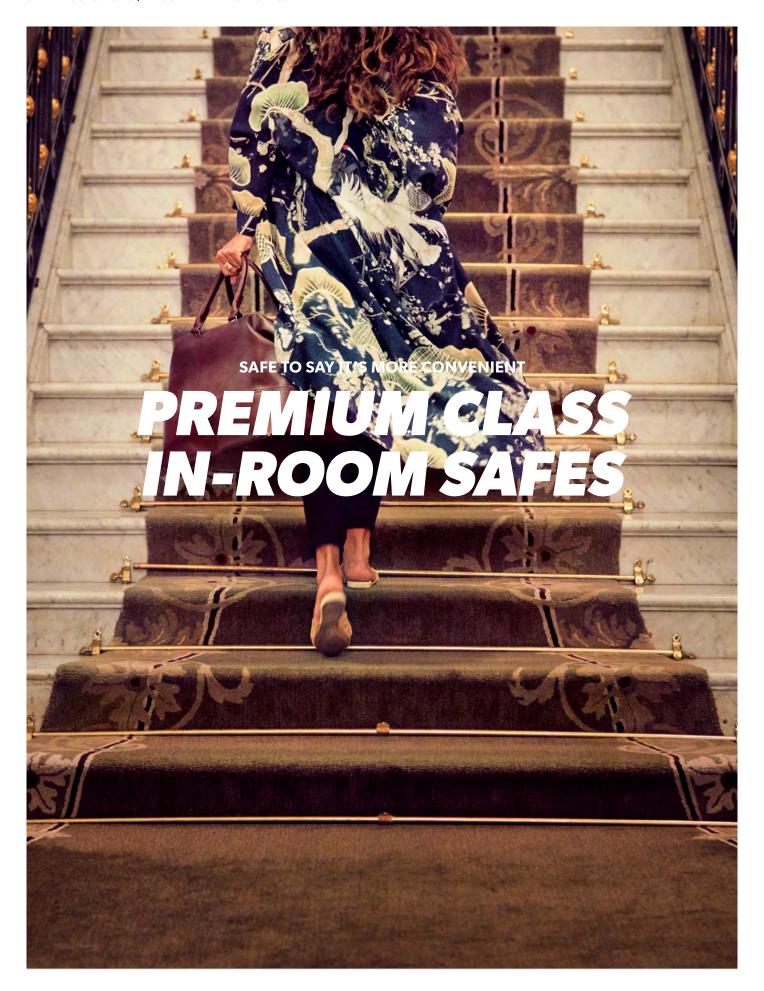
Dometic's Premium iAudit system offers a truly convenient solution: the integrated microchip provides storage capacity for the last 1.000 events.

#### **SAM**

The unique Dometic safe management system (SAM) allows for iAudit Trail and one time emergency code generation (REOS) from a user friendly but PIN secured internet based software tool.

● Yes / – No / O Optional

| WHAT'S IMPORTANT TO YOU?           | PREMIUM CLASS | STANDARD CLASS |
|------------------------------------|---------------|----------------|
| Easy operation                     | •             | •              |
| Motorised opening                  | •             | •              |
| LED interior light                 | •             | •              |
| LED display                        | •             | •              |
| Emergency opening with master key  | •             | •              |
| Emergency opening with master code | •             | •              |
| Emergency opening with REOS Code   | 0             | -              |
| Anti-Tamper System                 | 0             | -              |
| Premium iAudit                     | •             | -              |
| SAM                                | 0             | -              |
| Laser-cut door                     | •             | -              |
| From page                          | 34            | 38             |



# DOMETIC PREMIUM CLASS SAFES

Protection for more privacy – comfortably and with absolute reliability. With a Dometic Premium Class proSafe, a hotel room becomes a perfectly private haven for the guest. A safe place for storage, conceived and implemented according to the newest standards. Its innovative and customisable design suits every hotel in a stylish way. Smooth surfaces and rounded edges make it easy to look after and give it long-lasting character. A color display and the integrated soft-touch keypad make operation easy. And a Premium Class proSafe

also breaks new ground when it comes to protective properties: pioneering technology like the unique iAudit and the anti-tampering system ensure security on all levels. The demand for contemporary security systems with added convenience is supported by special features such as REOS 2.0 software with its emergency code-opening system (optional).

- LED interior lightLaser-cut door and frame
- iAudit for convenient documentation
- F ....
- Emergency opening with key and master code
- Remote Emergency Opening System (REOS 2.0)

   ultimate security and user comfort (optional)



## WIDE CHOICE OF MODELS AND SIZES

Dometic ProSafe MD series Premium Class safes are available in various sizes to suit different capacity demands, interior designs and installation conditions. Sizes range from 8.2 to 29 litres.





**Batteries included**Dometic safes come ready to use.



Optional inside plug to charge mobile devices.



**Automatic opening**Safe door opens automatically.



**Fixing kit**Optional fixing kit for secure fastening.

| TECHNICAL DATA                                    |                                  | 15"  | 17"  |
|---|----------------------------------|--|--|
| MODEL   | MD 283                           | MD 363   | MD 383   |
| Type of product                                   |                                  | Electronic safe  |  |
| Capacity (litres)                                 | 8.2                              | 24   | 28   |
| Exterior dimensions (H $\times$ W $\times$ D, mm) | 165×280×235                      | 190×360×410  | 190 × 380 × 450  |
| Interior dimensions (H $\times$ W $\times$ D, mm) | 162×277×185                      | 187×357×360  | 187 × 377 × 400  |
| Steel thickness (mm)                              | Door: 5.0 / Body 1.2             | Door: 5.0 / Body 1.5   | Door: 5.0 / Body 1.5   |
| Net weight (kg)                                   | 6.1                              | 10.2   | 11.3   |
| Keypad  |                                  | ADA-compliant rubber keypad  |  |
| Display   | White LE                         | D color display, 4-digit guest code, English la  | nguage   |
| Locking mechanism                                 | Two 18 mm solid steel bolts      |  |  |
| Locking system                                    |                                  | Motorised with automatic opening   |  |
| Power   | 4 LR6/AA 1.5 V batteries (incl.) |  |  |
| Cabinet color                                     |                                  | Anthracite   |  |
| FEATURES  |                                  |  |  |
| LED interior light                                | •                                | •  | •  |
| Laser cut technology                              | •                                | •  | •  |
| Masterkey opening                                 | •                                | •  | •  |
| Mastercode opening                                | •                                | •  | •  |
| Anti-tampering System                             | 0                                | 0  | 0  |
| REOS  | 0                                | 0  | 0  |
| iAudit  | •                                | •  | •  |
| Laptop size                                       | -                                | 15"  | 17"  |
| OPTIONS   |                                  |  |  |
|   | Left-hand hinge     Fixing Kit   | Left-hand hinge     White color     Two steps emergency code opening (REOS)     Integrated socket (EU/US/UK/FR)     Fixing Kit | Left-hand hinge White color Two steps emergency code opening (REOS) Integrated socket (EU/US/UK/FR) Fixing Kit |









## TECHNICAL DATA

| MODEL   | MD 408   | MD 493  | MDD 403  | MDT 403              |
|---|--|---|--|----------------------|
| Type of product                                   | Electronic safe  |   |  |                      |
| Capacity (litres)                                 | 22.5   | 29  | 15.7   | 9.7                  |
| Exterior dimensions (H $\times$ W $\times$ D, mm) | 190 × 405 × 350  | 190 × 490 × 370   | 200 x 400 x 400  | 125 x 400 x 350      |
| Interior dimensions (H $\times$ W $\times$ D, mm) | 187 × 402 × 300  | 187 × 487 × 320   | 135 x 315 x 370  | 75 x 380 x 300       |
| Steel thickness (mm)                              | Door: 5.0 / Body 1.5   | Door: 5.0 / Body 1.5                                    | Door: 5.0 / Body 1.5   | Door: 5.0 / Body 1.5 |
| Net weight (kg)                                   | 10.4   | 12.4  | 17.5   | 13.7                 |
| Keypad  |  | ADA-compliant   | rubber keypad  |                      |
| Display   |  | White LED color display, 4-digi                         | t guest code, English language   |                      |
| Locking mechanism                                 |  | Two 18 mm so  | olid steel bolts   |                      |
| Locking system                                    |  | Motorised with a  | utomatic opening   |                      |
| Power   |  | 4 LR6/AA 1.5 V  | batteries (incl.)  |                      |
| Cabinet color                                     |  | Anth  | racite   |                      |
| FEATURES  |  |   |  |                      |
| LED interior light                                | •  | •   | •  | •                    |
| Laser cut technology                              | •  | •   | •  | •                    |
| Masterkey opening                                 | •  | •   | •  | •                    |
| Mastercode opening                                | •  | •   | •  | •                    |
| ANTI-TAMPERING SYSTEM                             | 0  | 0   | 0  | 0                    |
| REOS  | 0  | 0   | 0  | 0                    |
| iAudit  | •  | •   | •  | •                    |
| Laptop size                                       | 15"  | 17"   | 15"  | 15"                  |
| OPTIONS   |  |   |  |                      |
|   | Left-hand hinge White color Two steps emergency code opening (REOS) Integrated socket (EU/US/UK/FR) Fixing Kit | <ul> <li>Left-hand hinge</li> <li>Fixing Kit</li> </ul> | Two steps emergency code opening (REOS) Integrated socket (EU/US/UK/FR) Fixing Kit | opening<br>(REOS)    |

● Yes / – No / O Optional

# DOMETIC STANDARD CLASS SAFES

## Robustly made with user-friendly features and functions

It puts hotel guests' mind at rest to have a safe place for their valuables while travelling. Providing a secure space for important or valuable objects yet it is a distinctive feature when choosing a hotel room or suite. With a Standard Class proSafe, you can create a reliable spot in a guest room that is worth every penny. Security and functionality are paramount with all Dometic safe models. The Standard Class safe models offer your guests a high level of security thanks to their robust construction. Their simple and intuitive usability provides perfect comfort and convenience.

- Robust and reliable
- LED display
- LED interior light
- Master key and master code emergency opening
- Wide choice: vertical, horizontal, top-opening



With quality and security at their core, these value-for-money in-room safes significantly enhance the security of existing hotel rooms.

- Value-for-money solution for upgrading hotel rooms
- Vertical or horizontal model both with 18.4 litres capacity
- Easy installation inside a cabinet or on the wall
- Emergency opening with master code or master key
- Battery-low warning alerts users to change battery

# DOMETIC PROSAFE MD 310 / 390 / 450 SAFE INVESTMENT

The doors on all the Standard Class safe models are precisely cut and crafted. Their robust construction and a locking system with extra-strong steel bolts leave no point of attack for burglars. The LED interior light minimises the risk of forgotten valuables. Fast and secure emergency opening is possible with a master key or master code (depending on the model).

- Robust, reliable construction for optimal safety
- LED interior light makes the contents visible at a glance
- Emergency opening with master key or master code







## DOMETIC PROSAFE MDT TOP-OPENING SAFE

Part of the Dometic Standard Class range, the Dometic proSafe MDT 400 X top-opening safe provides a simple, yet ingenious solution that is easy to operate and safe to use. The top-opening drawer safe can be integrated in an existing furniture drawer and provides easy access to guests' valuables. At the same time it meets the highest demands on ergonomic design, comfort and security with an LED inside light for standard, master key and master code opening possibility in case of emergency, digital LED illuminated keypad, four-digit code and top-opening stabilizer arm. An audio signal confirms that the safe is securely locked.

- Convenient access from above
- LED interior light makes the contents visible at a glance
- Enough room to fit laptop and tablet computers
  - Ideal for installation into existing hotel room drawer
- Stabilizer arm for smooth opening and closing of the lid





**Easy operation** 

The operation is easy to understand and explained via the pictogram.



Handle

Integrated handle for easy opening and closing.



Light the way

Standard LED interior lighting.



Soft close

Muted door closing.

| TECHNICAL DATA                         |   | 17"  | 15"                |
|--|---|--|--------------------|
| MODEL                                  | MD 310  | MD 390                                       | MD 450             |
| Type of product                        |   | Electronic safe                              |                    |
| Capacity (litres)                      | 9   | 31.5   | 30.4               |
| Exterior dimensions<br>(H × W × D, mm) | 165 × 310 × 245   | 200 × 390 × 480                              | 200 × 450 × 410    |
| Interior dimensions<br>(H × W × D, mm) | 161 × 306 × 182   | 196 × 386 × 418                              | 196 × 446 × 348    |
| Steel thickness (mm)                   | Door: 5.0 / Body 2                                      | Door: 5.0 / Body 2                           | Door: 5.0 / Body 2 |
| Net weight (kg)                        | 7.1   | 14.3   | 14.5               |
| Keypad                                 |   | Rubber keypad                                |                    |
| Display                                |   | Red LED 4-digit guest code, English language |                    |
| Locking mechanism                      | Two 19 mm steel bolts                                   |  |                    |
| Locking system                         | Motorised with automatic opening                        |  |                    |
| Power                                  | 4 LR6/AA 1.5 V batteries (incl.)                        |  |                    |
| Cabinet color                          | Anthracite  |  |                    |
| FEATURES                               |   |  |                    |
| Confirmation buzzer                    | •   | •  | •                  |
| LED interior light                     | •   | •  | •                  |
| Door handle opening                    | -   | -  | -                  |
| Masterkey opening                      | •   | •  | •                  |
| Mastercode opening                     | •   | •  | •                  |
| Anti-tampering System                  | -   | -  | -                  |
| REOS                                   | -   | -  | -                  |
| iAudit                                 | -   | -  | -                  |
| Laptop size                            | -   | 17"  | 15"                |
| OPTIONS                                |   |  |                    |
| (available for all models)             | <ul> <li>Left-hand hinge</li> <li>Fixing kit</li> </ul> |  |                    |








| MDT 400X                                     | MDL 408  | MDL 193  |
|--|--|--|
|  | Electronic safe  |  |
| 9.7  | 18.4   | 18.4   |
| 130 x 400 x 350                              | 190 x 405 x 300  | 405 x 190 x 300  |
| 75 x 380 x 300                               | 187 x 402 x 245  | 402 x 187 x 245  |
| Door: 3.0 / Body 1.5                         | Door: 4.0  | / Body 1.5   |
| 9  | 1  | 0  |
| Rubber keypad                                | Rubber   | keypad   |
| Red LED 4-digit guest code, English language | Red LED 4-digit guest of   | code, English language   |
| Two 19 mm steel bolts                        | Two 18 mm so   | olid steel bolts   |
| Motorised with automatic opening             | Moto   | rised  |
| 4 LR6/AA 1.5 V batteries (incl.)             | 4 LR6/AA 1.5 V   | batteries (incl.)  |
| Anthracite                                   | Anthracite   |  |
|  |  |  |
| •  | -  | -  |
| •  | -  | -  |
| -  | •  | •  |
| •  | •  | •  |
| •  | •  | •  |
| +  | -  | -  |
| -  | 0  | Ο  |
| -  | 0  | Ο  |
| 15"  | 13"  | 13"  |
| Fixing kit                                   | <ul> <li>Left-hand hinge</li> <li>Fixing kit</li> <li>White cabinet color</li> </ul> | <ul> <li>Left-hand hinge</li> <li>Fixing kit</li> <li>White cabinet color</li> </ul> |

ullet Yes / – No / O Optional







## THE DOMETIC DRAWBAR

## Tailored to your taste

Re-creating the feeling of a perfect evening out in the comfort of your own kitchen means getting the details right. Like un-corking a good wine and serving it at the optimal temperature, at just the right moment. The Dometic DrawBar blends elegantly into your kitchen and adds a unique finishing touch to your home. It's an enticing detail that elevates every glass and turns it into a memorable experience.





FOOD & BEVERAGE



## **KEY FEATURES**

## A PERFECT WINE EXPERIENCE

For optimal serving temperature, select one of five pre-set options, professionally tailored for different types of wine: 5, 8, 11, 14 or 17 °C.

## **COMPACT WINE STORAGE**

The Dometic DrawBar is always close at hand and fits up to five bottles, from long Riesling to large Champagne.

## **CONTROLLED STORING ENVIRONMENT**

Powerful and efficient compressor cooling technology with electronic controls. Humidity-control tray further improves the storing environment.

## **DESIGNED TO STAND OUT**

Soft illumination elegantly showcases your wine bottles and adds a touch of luxury to your kitchen.

## **PERFECT FIT**


The Dometic DrawBar fits standard 60 cm wide cabinets. Glass or custom front panels ensure a refined and coordinated finish to your kitchen design.

## THE DOMETIC DRAWBAR RANGE










A †



DRAWBAR

**TECHNICAL DATA** 



| MODEL                             | DRAWBAR 5B          | DRAWBAR 5C          | DRAWBAR 5S          |
|-----------------------------------|---------------------|---------------------|---------------------|
| Storage volume (litre)            | 15                  | 15                  | 15                  |
| Product dimensions<br>(H×W×D, mm) | 140×556×541.5       | 140×556×541.5       | 140×556×541.5       |
| Shelves                           | 1 metal rack        | 1 metal rack        | 1 metal rack        |
| Door lock                         | No                  | No                  | No                  |
| Climate class                     | 16-32°C (N)         | 16-32°C (N)         | 16-32°C (N)         |
| Temperature setting (°C)          | 5–17                | 5–17                | 5–17                |
| Defrost                           | Auto                | Auto                | Auto                |
| Energy class                      | G                   | G                   | G                   |
| Noise level (dB)                  | 45                  | 45                  | 45                  |
| Refrigerant                       | R600a               | R600a               | R600a               |
| Power cord length (m)             | 1.9                 | 1.9                 | 1.9                 |
| Electrical specifications         | 45W, 220V~240V 50Hz | 45W, 220V~240V 50Hz | 45W, 220V~240V 50Hz |

# BUILT-IN UNDER COUNTER WINE COOLERS

A wine cooler that fits your lifestyle

Store your treasured wine collection in optimal conditions and allow it to take center stage in your home. Dometic wine coolers provide perfect conditions for wine storage and fit seamlessly in any home. The well-engineered cooling technology ensures that the chosen temperature is quickly achieved and reliably maintained. An effective air circulation system and automatic humidity control create the perfect climate for the wine to unfold its full bouquet and flavor. The minimalistic look of the Design range and sleek design of the Classic range of Dometic wine coolers can easily fit any space and provide optimal storage for your wine collection.



## **KEY FEATURES**

## **DUAL ZONE**

Preserve wines in two separate temperature zones (upper zone  $4^{\circ}C-12^{\circ}C$ ; lower zone  $12^{\circ}C-22^{\circ}C$ ).

## **BUILT-IN**

Perfect for under-counter installation.

## MINIMALISTIC DESIGN\*

Fully black exterior with slim handle that discreetly fits under the counter.

## CLASSIC DESIGN\*\*

Stainless steel details that match the aesthetic of other appliances in the kitchen.

## **PRESENTATION LIGHTS**

Showcase your collection by softly illuminating the bottles in each temperature zone.

\*Design range

\*\* Classic range













## **BUILT-IN RANGE**

**TECHNICAL DATA** 

| 4 | G | Ą |
|---|---|---|
| 7 | u | Ġ |

|       | Δ |
|-------|---|
| - ← G | Ť |
|       | G |





| G | A<br>f |
|---|--------|
|   | G      |

|                                   |                                     | G                                   | G                                   |                                     |                                   |
|-----------------------------------|-------------------------------------|-------------------------------------|-------------------------------------|-------------------------------------|-----------------------------------|
| MODEL                             | C18B                                | D18B                                | C46B                                | D46B                                | D42B                              |
| Storage volume<br>(litre)         | 60                                  | 60                                  | 145                                 | 145                                 | 120                               |
| Product dimensions<br>(H×W×D, mm) | 820 × 295 × 575                     | 820 × 295 × 575                     | 820×595×575                         | 820×595×575                         | 820×595×575                       |
| Shelves                           | 5 wooden shelves                    | 5 wooden shelves                    | 5 wooden shelves                    | 5 wooden shelves                    | 10 wooden shelves                 |
| Door lock                         | Yes (2 keys)                        | No                                  | Yes (2 keys)                        | No                                  | No                                |
| Reversible door                   | Yes                                 | Yes                                 | Yes                                 | Yes                                 | Yes                               |
| Climate class                     | 10-32°C (SN)                        | 10-32°C (SN)                        | 10-32°C (SN)                        | 10-32°C (SN)                        | 10-32°C (SN)                      |
| Winter safety<br>system           | Yes                                 | Yes                                 | No                                  | No                                  | Yes                               |
| Temperature setting (°C)          | Upper zone 4–12<br>Lower zone 12–22 | Left side 4-22<br>Right side 4-22 |
| Defrost                           | Auto                                | Auto                                | Auto                                | Auto                                | Auto                              |
| Energy class                      | G                                   | G                                   | G                                   | G                                   | G                                 |
| Noise level (dB)                  | 39                                  | 39                                  | 39                                  | 39                                  | 39                                |
| Refrigerant                       | R600a                               | R600a                               | R600a                               | R600a                               | R600a                             |
| Power cord length<br>(m)          | 1.8                                 | 1.8                                 | 1.8                                 | 1.8                                 | 1.8                               |
| Electrical specifications         | 220V~240V 50Hz                      | 220V~240V 50Hz                      | 220V~240V 50Hz                      | 220V~240V 50Hz                      | 220V~240V 50Hz                    |

# BUILT-IN LARGE CAPACITY WINE COOLERS

## **Optimal storage environment**

For wine to unfold its full bouquet and flavor, both the storage conditions and the serving temperature must be right. Dometic wine coolers ensure the optimal environment for unlocking the wine's full flavors and character. The temperature is accurately controlled thanks to electronic regulation and a constant humidity level is maintained between 50–70% ensuring the corks don't dry or mold. A fan circulates the air inside the wine cooler while the integrated carbon filter eliminates any potential odors. The "low emission" treatment of the triple-glazed doors on Dometic wine coolers stops ultraviolet rays that can damage and change the character of the wine.



## **KEY FEATURES**

## **DUAL ZONE**

Preserve wines in two separate temperature zones (5  $^{\circ}$ C-22  $^{\circ}$ C).

## **BUILT-IN**

Suitable for both freestanding and built-in installation.

## MINIMALISTIC DESIGN\*

Fully black exterior with slim handle that discreetly fits under the counter.

## CLASSIC DESIGN\*\*

Stainless steel details that match the aesthetic of other appliances in the kitchen.

## **PRESENTATION LIGHTS**

Showcase your collection by softly illuminating the bottles in each temperature zone.

- \*Design range
- \*\* Classic range



## LARGE CAPACITY RANGE

TECHNICAL DATA

| MODEL                             | C154F                              | D154F                              |
|-----------------------------------|------------------------------------|------------------------------------|
| Storage volume (litre)            | 418                                | 418                                |
| Product dimensions<br>(H×W×D, mm) | 1756 × 595 × 675                   | 1756 × 595 × 675                   |
| Shelves                           | 14 full-extension wooden shelves   | 14 full-extension wooden shelves   |
| Door lock                         | Yes (2 keys)                       | No                                 |
| Reversible door                   | Yes                                | Yes                                |
| Climate class                     | 10–38 °C (SN-ST)                   | 10-38 °C (SN-ST)                   |
| Winter safety system              | Yes                                | Yes                                |
| Temperature setting (°C)          | Upper zone 5–22<br>Lower zone 5–22 | Upper zone 5–22<br>Lower zone 5–22 |
| Defrost                           | Auto                               | Auto                               |
| Energy class                      | G                                  | G                                  |
| Noise level (dB)                  | 40                                 | 40                                 |
| Refrigerant                       | R600a                              | R600a                              |
| Power cord length (m)             | 1.8                                | 1.8                                |
| <b>Electrical specifications</b>  | 220V~240V 50Hz                     | 220V~240V 50Hz                     |

# FREE-STANDING WINE COOLERS

## Precise and stylish storage for your wine

As well as excellent wine storage, a Dometic free-standing wine cooler is an attractive addition to any home. It has a classic design, with stainless steel accents and a recessed handle on the side of the door. The 3-layer glass door protects wine from damaging ultra-violet light. It stores up to 75 bottles of wine at the perfect drinking temperature (5–22°C). Coated racks safely hold each wine bottle. Its well-engineered heating and cooling technology ensure your chosen temperature is quickly achieved and reliably maintained, while an effective air circulation system creates a perfect climate for ageing your wine to unfold its bouquet and flavor.



## **KEY FEATURES**

## STORE AND AGE WINE

Provide the perfect climatic conditions for wine storage and ageing.

## **COATED WINE RACKS**

Six coated racks are shaped to securely cradle each wine bottle.

## SINGLE TEMPERATURE ZONE

Single-zone wine cooler stores wines at temperatures between 5 °C and 22 °C.

## **SLEEK DESIGN**

Control settings are conveniently and neatly integrated into the door.

## **UV PROTECTION**

Triple pane glass door protects wine from damaging ultra-violet light.

## **SOFT ILLUMINATION**

White LED light softly illuminates the black interior and showcases the bottles inside.



**FREE-STANDING RANGE** 

**TECHNICAL DATA** 



| MODEL                             | C35F            | C55F            | C75F            |
|-----------------------------------|-----------------|-----------------|-----------------|
| Storage volume (litre)            | 80              | 142             | 190             |
| Product dimensions<br>(H×W×D, mm) | 855 × 483 × 483 | 1295×483×483    | 1645×483×483    |
| Shelves                           | 6               | 10              | 19              |
| Bottle stopper                    | Yes             | Yes             | Yes             |
| Door lock                         | No              | No              | No              |
| Reversible door                   | No              | Ño              | No              |
| Climate class                     | 10-38°C (SN-ST) | 10-38°C (SN-ST) | 10-38°C (SN-ST) |
| Winter safety system              | Yes             | Yes             | Yes             |
| Defrost                           | Auto            | Auto            | Auto            |
| Energy class                      | G               | G               | G               |
| Noise level (dB)                  | 41              | 42              | 42              |
| Refrigerant                       | R600a           | R600a           | R600a           |
| Power cord length (m)             | 1.8             | 1.8             | 1.8             |
| Electrical specifications         | 220V~240V 50Hz  | 220V~240V 50Hz  | 220V~240V 50Hz  |

# THE DOMETIC WINE COOLER ACCESSORIES RANGE



**Presentation shelf** Width: 595 mm



Black shelf caps Width: 295 mm



Black shelf caps Width: 595 mm




Replacement carbon filter




**Humidity tray** 











## **DOMETIC MOBAR 550**

Dometic MoBar 550 is the ultimate mobile beverage center. It comes with accessories inspired by professional bartenders, and allows you to comfortably host large groups of people in your outdoor living space. With its spacious presentation and preparation area, robust stainless-steel design, heavy-duty wheels, and ergonomic handles, the MoBar can be placed at the heart of any outdoor event.

Adjustable temperature settings and dual-zone cooling provide versatility, while the generous storage capacity of its main compartment can hold up to 39 bottles or 113 cans. Up to additionally 22 bottles or 32 cans can be stored in an insulated rotomoulded ice basket, so you need never worry about running out of chilled drinks.



## **KEY FEATURES**

## **MODULAR DRY STORAGE**

Large dry storage area to keep everything you need within easy reach.

## LARGE COLD STORAGE CAPACITY

Dual-zone refrigerator compartment comfortably holds up to 39 bottles of wine.

## **PROFESSIONAL ACCESSORIES**

Developed in collaboration with professional bartenders.

## **SUPERIOR ICE RETENTION**

Rotomolded presentation basket will keep bottles ice-cold.

## MOOD ENHANCING LIGHTING

Keeps drinks visible, accessible, and looking enticing.

## **SPACIOUS PRESENTATION AREA**

Prepare, mix, and present like a professional.



## **DOMETIC MOBAR 300**

Dometic MoBar 300 is the mid-sized model of the series. It allows you to easily entertain friends and family on your patio. With its extension table, robust stainless-steel design, heavy-duty wheels, and ergonomic handles, the MoBar can be placed at the heart of any outdoor event.

Adjustable temperature setting and a space-efficient refrigeration compartment that can hold up to 19 bottles or 70 cans. Up to additionally 22 wine bottles or 32 cans can be stored in an insulated rotomolded ice basket, so you never need to worry about running out of chilled drinks.



## **KEY FEATURES**

## **CONVENIENT COLD STORAGE CAPACITY**

Refrigerator compartment comfortably holds up to 19 wine bottles or 72 cans.

## **SUPERIOR ICE RETENTION**

Rotomolded presentation basket will keep bottles ice-cold.

## **DRY STORAGE**

To keep everything you need within easy reach.

## MOOD ENHANCING LIGHTING

Keeps drinks visible, accesible, and looking enticing.

## **SPACIOUS PRESENTATION AREA**

Prepare, mix, and present like a professional.



# **DOMETIC MOBAR 50**

The Dometic MoBar 50 is the most compact model of the series. Its size makes it perfect to easily entertain an intimate group of people on a terrace, balcony for any get-together or pop-up event.

Its spacious presentation area and robust stainless-steel design, heavy-duty wheels, and ergonomic handles allow the MoBar 50 to be placed at the heart of any outdoor event. Up to 22 wine bottles or 32 33cl cans can be stored in its insulated rotomolded ice basket, so you need never worry about running out of chilled drinks.



## **KEY FEATURES**

## **SUPERIOR ICE RETENTION**

Rotomolded presentation basket will keep bottles ice-cold.

## **AMPLE STORAGE AREA**

To keep everything you need within easy reach.

## **EASY TO MOVE**

Always where you need it.



**DOMETIC MOBAR SPECIFICATIONS** 

| MODEL                         | MOBAR 50                                      | MOBAR 300  | MOBAR 550   |
|-------------------------------|---|--|---|
| Insulated                     | Ro  | to molded with PU foam insulati                                    | on  |
| presentation<br>basket        | 24L/  | 25 qt stores 22 wine bottles/32                                    | cans  |
|                               | n/a   | 20" single-zone, 2 wood<br>shelves                                 | 20" dual-zone,<br>2 wood shelves,<br>1 metal shelf                          |
| Refrigerator/<br>wine cabinet | n/a   | 19 wine bottles<br>70 cans   | 39 wine bottles<br>(14 upper, 25 lower)<br>155 cans<br>(56 upper, 99 lower) |
|                               | n/a   | Lock, illumination   | Lock, illumination  |
| Includes                      | Serving tray,<br>cutting board,<br>speed rail | Cutting board,<br>speed rail,<br>extension table                   | Serving tray,<br>cutting board, speed rail,<br>fresh ice container          |
| Dimensions<br>H×WxD           | 903×646×517 mm<br>25.6×22.4×35.4 in           | 980 x 717 × 622 (970 with side board) 28.3 × 24.4 (38.2) × 38.6 in | 980 x 1249 × 624 mm<br>49.2 × 24.4 × 38.6 in                                |

## **Additional accessories**

Protective covers, speed rails, extension table, cutting board, serving tray, fresh ice container, and illumination light module.

## THE DOMETIC MOBAR ACCESSORIES RANGE



**Extension table** MoBar 50



**Extension table** MoBar 300 / 550



Cutting board MoBar 50/300/550



**Speed rail** MoBar 50



**Speed rail** MoBar 300 / 550



Serving tray MoBar 50/300/550



Fresh ice container MoBar 50/300/550



Protective covers MoBar 50 MoBar 300 MoBar 550







## THE DOMETIC DELIBOX

**Chef approved** 

Dometic is launching an unconventional transport box which can preserve the restaurant quality and temperature of the food until it reaches the customer. The product, the Dometic Food Delivery Box is currently in development, and will provide a better method of home delivery of prepared food and open up business opportunities for restaurateurs and transport companies, allowing them to enter into the ever growing food delivery business. The box, which is mounted on mopeds and motorcycles, has both heating and cooling elements that keep the food warm or cold and maintain the restaurant quality of the dish under transportation until it reaches the consumer.







## **CLEAN AIR**

DeliBox is equipped with cold plasma surface disinfection technology that reduce bacteria build-up & smell.



## **CONNECT-EN-ROUTE**

Keep track of every delivery and monitor the temperature during transport.



## **TEMP PERFECT**

Active warming and cooling ensure correct temperature of all food transported and food safety.



## **DUAL TEMP**

Dual temperature zones with active temperature control. Transport both hot and cold dishes at the same time.



## **Dometic DeliBox**

Active heating guarantees ideal food temperature

- Active warming ensures the correct temperature of all food transported and food safety
- Dual temperature zones. Transport both hot and ambient dishes at the same time
- DeliBox is equipped with cold plasma surface disinfection technology that reduce bacteria build-up & smell
- Food graded interior guarantees that the inner compartment is approved and safe for food use
- Can be mounted on most mopeds, scooters, and motorized vehicles
- Outer dimensions: W500 x H560 x D611,5 mm
- Inner dimensions: W422,4 x H482,5 x D425 mm


Volume: 87 IWeight: 18 kg



## **Dometic DeliBox dual**

Dual compartment system – Separate heating and cooling areas

- Active warming and cooling ensures the correct temperature of all food transported and food safety
- The connectivity feature keeps track of every delivery and monitors the temperature during transport
- Dual temperature zones. Transport hot and cold dishes at the same time
- DeliBox is equipped with cold plasma surface disinfection technology that reduce bacteria build-up & smell
- Food graded interior guarantees that the inner compartment is approved and safe for food use
- Can be mounted on most mopeds, scooters, and motorized vehicles
- Outer dimensions: W500 x H560 x D688,5 mm
- Inner dimensions: W422,4 x H482,5 x D425 mm
- Volume: 87 IWeight: 23 kg



## **Dual temperature zones**

Isolated shelf divides the inner compartment into two zones – one hot and one ambient.



Stay-in-place

Smart dividers keep food in place, even when the road's bumpy.



**Power supply** 

Runs on a 12V or external battery pack.



Superior storage capacity

Large capacity and temperature control offers the possibility for multiple delivery trips.

#### **BELGIUM, NETHERLANDS** & LUXEMBOURG

## Dometic BeNeLuX

Lourdesstraat 84 B

B-8940 Geluwe

Tel +32 2 3598040 +32 (0) 478 6414 68

Mail hospitality\_nl@dometic.com

#### DENMARK

#### Dometic Denmark A/S

Nordensvej 15, Taulov DK-7000 Fredericia Tel +45 75585966

Mail hospitality\_ne@dometic.com

#### FINLAND

## **Dometic Finland Oy**

Valimotie 15

FIN-00380 Helsinki Tel +358 20 7413220

Mail hospitality\_ne@dometic.com

## FRANCE

### Dometic SAS

6 Avenue du Poteau Batiment B1

60300 Chamant

Tel +33 3 44633521/33 Mail hospitality\_fr@dometic.com

## **GERMANY, AUSTRIA** & SWITZERLAND

## **Dometic GmbH**

In der Steinwiese 16 D-57074 Siegen

Tel +49 (0) 271 692 134 / 142

+49 (0) 271 692 127

Mail hospitality\_de@dometic.com

#### ITALY

## Dometic Italy S.r.I.

Via Virgilio, 3 I-47122 Forli (FC)

Tel +39 0543 754901

Mail hospitality\_it@dometic.com

## MIDDLE EAST & AFRICA

## **Dometic Middle East FZCO**

P.O. Box 17860

S-D 6, Jebel Ali Freezone

Dubai

Tel +971 4 883 3858 Mail hospitality\_ae@dometic.com

#### NORWAY

#### **Dometic Norway AS**

Elveveien 30B 3262 Larvik

Tel +47 33428450

Mail hospitality\_ne@dometic.com

#### **SWEDEN**

## **Dometic Scandinavia AB**

Gustaf Melins gata 7

S-421 31 Västra Frölunda

Tel +46 31 7341100 Mail hospitality\_ne@dometic.com

#### Dometic Spain, S.L.

Avda, Sierra del Guadarrama, 16 E-28691 Villanueva de la Cañada

Madrid

Tel +34 91 833 6089

Mail hospitality\_es@dometic.com

#### **PORTUGAL**

## Dometic Spain, S.L.

Branch Office em Portugal Rot. de São Gonçalo nº 1- Esc. 12 2775-399 Carcavelos

Tel +351 219 244 173

Mail hospitality\_pt@dometic.com

## **UNITED KINGDOM & IRELAND**

#### Dometic UK Ltd.

Dometic House, The Brewery, Blandford St. Mary's

Dorset DT119LS Tel +44 125 841 4581

Mail hospitality\_uk@dometic.com

FOR SALES IN POLAND, EASTERN **EUROPE, TURKEY & ISRAEL, PLEASE** CONTACT HOSPITALITY\_EE@DOMETIC.COM

FOR SALES IN GREECE, PLEASE CONTACT HOSPITALITY\_GR@DOMETIC.COM

We distribute our products in around 100 markets. Please mail us at: hospitality@dometic.com, or check our website Dometic.com/hospitality

## **USA & CANADA**

## **Dometic Corporation**

Columbia Centre 1 5600 N River Rd

Suite 250 Rosemont, IL 60018

Tel +1 574 326 7635

Tel +1 574 294 2511 Mail hospitality\_us@dometic.com

## **MEXICO**

## Dometic MX

Circuito Médicos No. 6 Local 1 Colonia Ciudad Satélite CP 53100 Naucalpan de Juárez

Estado de México Tel +52 55 5374 4108

Mail hospitality\_mx@dometic.com

## **EXPORT**

## **Dometic Competence Center**

Circuito Médicos No. 6 Local 1 Colonia Ciudad Satélite CP 53100 Naucalpan de Juárez Estado de México

Tel +52 55 5374 4108

Mail hospitality\_mx@dometic.com

## **AUSTRALIA**

## **Dometic Austria**

7 Nurserv ave Clavton South Victoria 3169

Tel +61 1800 212 121

Mail hospitality\_au@dometic.com

## CHINA

## Dometic Asia Co., Ltd

Room 803-805A, Waterfront Place Block E, No.31, Lane 168, Daduhe Road, Putuo

District, Shanghai, China

Tel +86-21-60325088

Mail hospitality\_cn@dometic.com

## JAPAN

## Dometic KK

Maekawa-Shibaura, Bldg. 2 2-13-9 Shibaura Minato-ku Tokyo 108-0023

Tel +81 3 5445 3333

Mail hospitality\_jp@dometic.com

